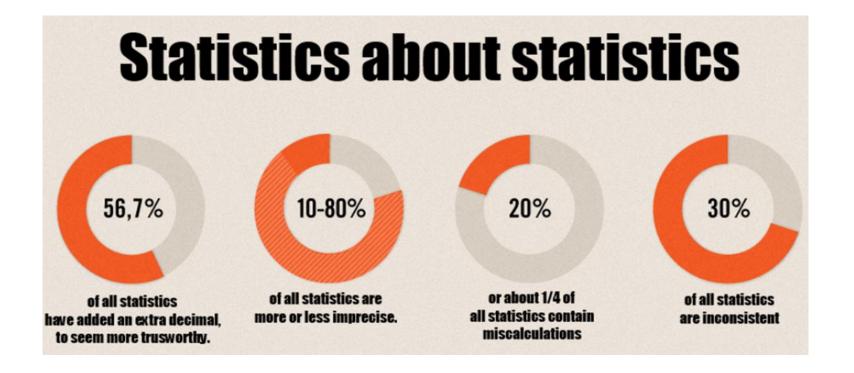


YAVAPAI COLLEGE BUDGET WORK STUDY

Prepared for
District Governing Board
February, 2016



BUDGET TIMELINE

College

Q1 Update Strategic Plan

Q2 Create Action Plans and Budget Requests

Q3 Prioritize Budget Requests

Q4 Finalize Plan for Coming Year

DGB

Jan: Environment Overview Preliminary Assumptions

Feb: Budget Work Study Capital Budget Draft

Mar: Revenue Budget Approval

Apr: Draft Budget Review & Feedback

May: Final Budget Approval and Truth in Taxation Hearing (if needed)

WHO IS YAVAPAI COLLEGE?

Mission:

to provide quality higher learning and cultural resources ...

Vision:

We will make Yavapai County a premier place to learn, to work, and to live

WHAT ARE YAVAPAI COLLEGE'S GOALS?

Board Ends:

YC exists so communities within Yavapai County are equipped with the vision and skills to create a sustainable economic environment at a justifiable cost

1. Education Ends

Job Seekers, Transfer, Lifelong Learners

2. Economic Ends

Help communities generate/ sustain jobs

3. Community Ends


Provide access to vibrant social and cultural life

AGENDA

- 1. Service District Overview (15)
- 2. College Overview (15)
- 3. College Activities and Results (15)

Break (15)

- 4. Revenues (30)
- 5. Expenses (30)
- 6. Questions, Feedback & Discussion (15)



SERVICE DISTRICT OVERVIEW

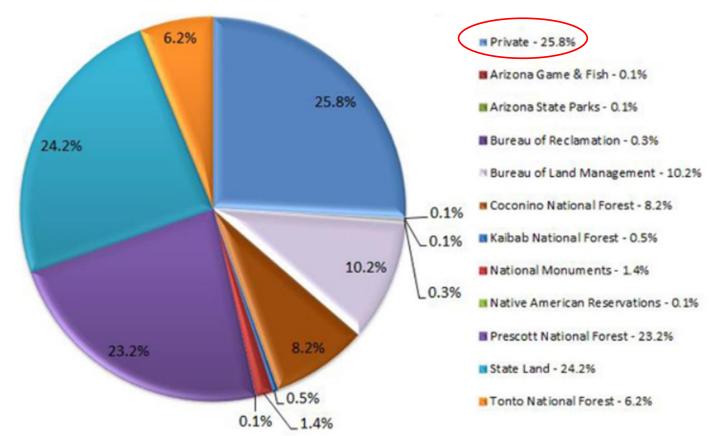
PIE CHARTS



GEOGRAPHY

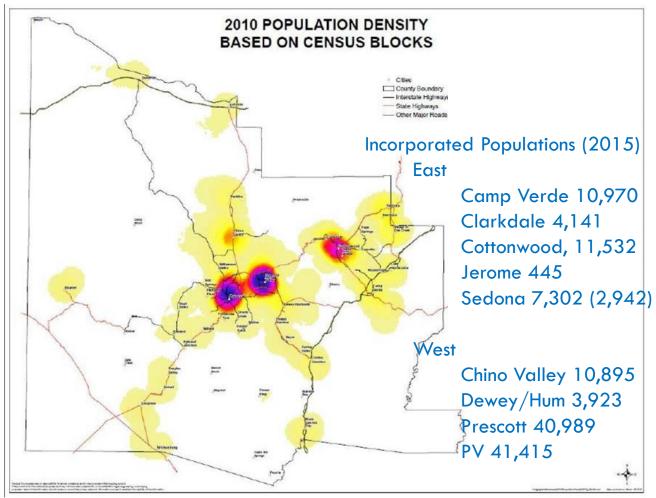
Land Ownership in Yavapai County

218,844 people 8100 sq. mi.



Source: Yavapai County Assessor's Office
2014 population estimate Census.gov

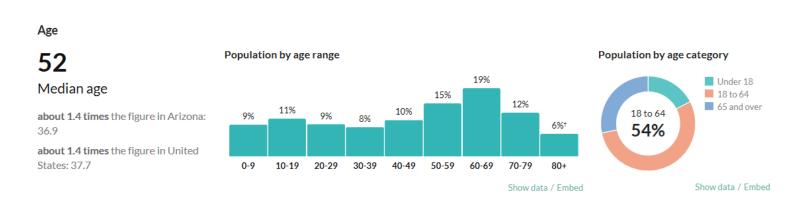
POPULATION CENTERS

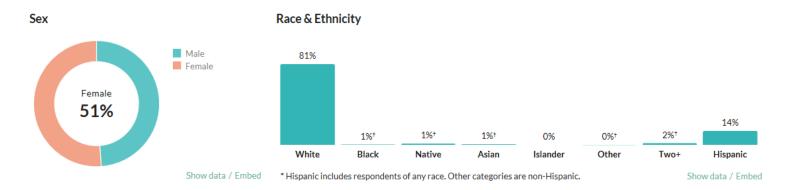


BAR CHARTS



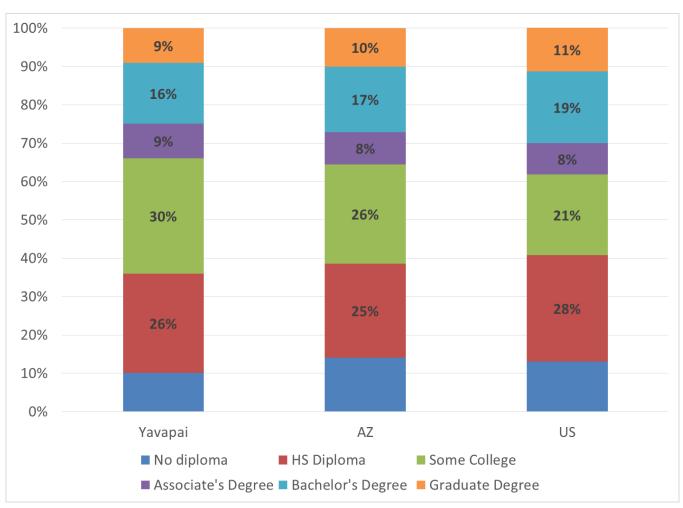
DEMOGRAPHICS





Censusreporter.org ACS 2014

EDUCATIONAL ATTAINMENT



Source: ACS 2014, Census.gov

ECONOMICS

Income

\$26,018

Per capita income

about the same as the amount in Arizona: \$25,715

about 90 percent of the amount in United States: \$28,889

\$44,255

Median household income

about 90 percent of the amount in Arizona: \$50,068

about 80 percent of the amount in United States: \$53,657

Children (Under 18)



Seniors (65 and over)

Show data / Embed

Poverty

15.5%

Persons below poverty line

about 80 percent of the rate in Arizona: 18.2% **about the same as** the rate in United States: 15.5%

Poverty Non-poverty Poverty 9%† Show data / Embed Show data / Embed

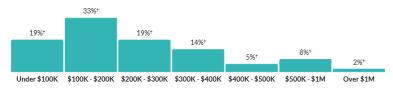
\$192,700

Median value of owner-occupied housing units

about 10 percent higher than the amount in Arizona: \$176,700

a little higher than the amount in United States: \$181,200

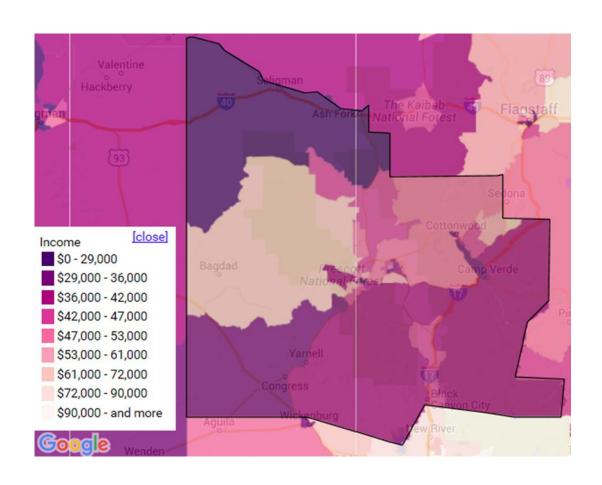
Value of owner-occupied housing units



Show data / Embed

Censusreporter.org
ACS 2014

YAVAPAI COUNTY INCOME



Source: Energyjustice.net

ACS 2014

FREE AND REDUCED LUNCHES FOR YAVAPAI COUNTY HIGH SCHOOLS IN 2015 SCHOOL YEAR

		Total Enrolled				County	
		as of Last Day	Published		County	Area	County
SiteName	County Area	in October	F/R %	F/R #	Area F/R#	Enroll	Area %
Bagdad Middle / Senior High School	Balance of County	234	44%	103			
Mayer High School	Balance of County	206	84%	173			
Seligman High School*	Balance of County	145	69%	100	376	585	64%
Camp Verde High School	East County	419	52%	218			
Mingus Union High School	East County	1203	43%	517			
Sedona Red Rock High School	East County	503	33%	166	901	2125	42%
Chino Valley High School	West County	754	52%	392			
Bradshaw Mountain High School	West County	1606	52%	835			
Prescott High School	West County	1593	26%	414	1641	3953	42%
		6663	44%	2919			

Source: Azed.gov

YAVAPAI COUNTY LARGEST PROJECTED JOB GROWTH VS. YC PROGRAMS


Description	Avg. Hourly Earnings	Projected Growth by 2020	College Program
Food Preparation and Serving Related	\$10.49	655	Hospitality/ Culinary
Healthcare Practitioners and Technical	\$39.18	495	
Sales and Related	\$13.74	367	Business
Office and Administrative Support	\$15.15	334	Business
Healthcare Support	\$14.18	331	CNA, Science
Personal Care and Service	\$10.48	293	
Education, Training, and Library	\$20.20	245	Education, ECE
Production	\$16.28	226	CNC, Electronic, Weld
Community and Social Service	\$20.78	172	General Studies
Transportation and Material Moving	\$14.72	161	Auto
Business and Financial Operations	\$25.63	113	Business
Installation, Maintenance, and Repair	\$18.08	111	IPT, Pre-Engineering

Source: YC REDC, EMSI

ARIZONA LARGEST PROJECTED JOB GROWTH VS. YC PROGRAMS

Description	Avg. Hourly Earnings	Projected Growth by 2020	College Program
Office and Administrative Support	\$16.60	35,036	Business
Food Preparation and Serving Related	\$10.63	22,598	Hospitality/ Culinary
Healthcare Practitioners and Technical	\$36.90	22,080	Nursing, Rad Tech, EMT
Sales and Related	\$17.35	19,515	Business
Business and Financial Operations	\$30.42	12,785	Business
Personal Care and Service	\$11.02	12,086	
Healthcare Support	\$14.73	11,651	CNA, Science
Education, Training, and Library	\$21.31	11,040	Education, ECE
Computer and Mathematical	\$36.85	10,687	CSA, CNT, Math
Management	\$44.25	10,596	Business
Building and Grounds Cleaning and Maintenance	\$11.22	8,143	IPT
Installation, Maintenance, and Repair	\$20.52	7,517	IPT, Pre-Engineering

Source: YC REDC, EMSI

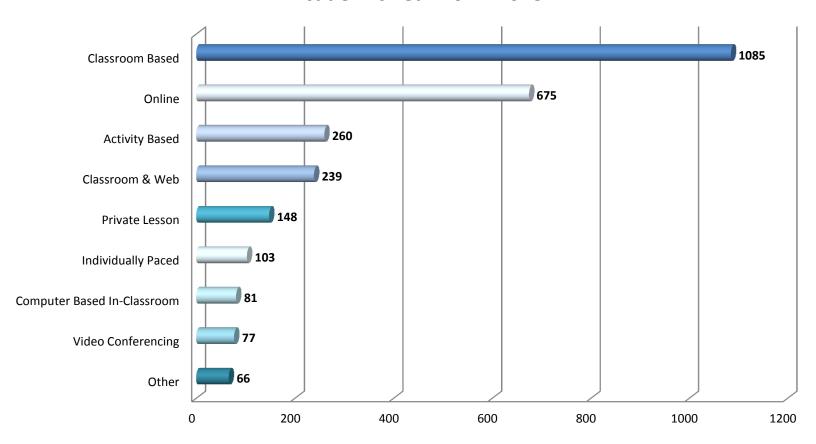


YAVAPAI COLLEGE

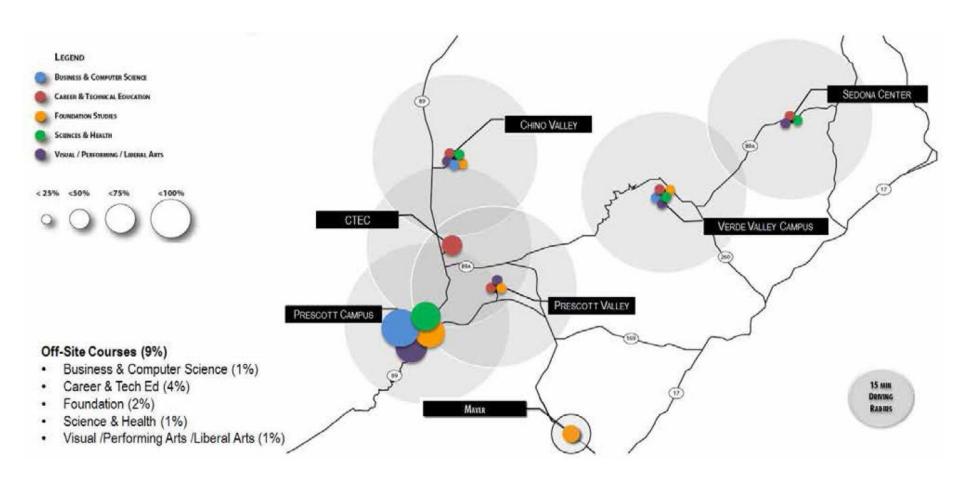
Overview

SECTIONS PER DELIVERY MODE

Academic Year 2014-2015



YAVAPAI COLLEGE LOCATIONS



2015-16 Programs by Locations

Chino Valley Agribusiness & Science Technology Center

Associate of Applied Science

Agribusiness Technology Management Electrical & Instrumentation Technology

Certificates

Animal Care & Management
Canine Care & Handling
Electric Utility Technology
Equine Practitioner
Production Horticulture
Therapy & Service Dog Team Skills

Career & Technical Education Center

Associate of Applied Science

Applied Pre-Engineering

Automotive Technology
Aviation Technology
Diesel Technician
Electrical and Instrumentation Technology
Gunsmithing
Industrial Machine Mechanic

Certificates

Auto Body Paint and Collision Technology
Automotive Master Technician
Automotive Technician
Automotive Technician
Computer Numerical Controlled (CNC) Machining
Diesel Technician

Electrical Instrumentation Technician Electronics Technology

Gunsmithing - Advanced

Gunsmithing

Industrial Machine Mechanic

Integrated Systems Engineering Technician

Welding - Gas Metal Arc

Welding - Gas Tungsten Arc

Welding - Pipe Welding

Welding – Structural

Windows Server Administrator

Pharmacy Technician Phlebotomy Technician

Photography

Prescott Campus

Associate Degrees

Associate of Arts in Elementary Education Associate of Arts in Fine Arts Associate of Business Associate of Science

Associate of Applied Science

AAS in Computer Networking Technology
AAS in Computer Systems and Applications
(some F2F and mostly online)
AAS in Early Childhood Education
AAS in Graphic Design
AAS in Management
AAS in Nursing
AAS in Office Administration
AAS in Paralegal Studies
AAS in Radiologic Technology
AAS in Social and Human Services

Certificates

AGEC-B

AGEC-A

AGEC-S
Athletic Coaching
Cisco Networking Specialist
Computed Tomography
Computer Networking Technician
Early Childhood Education - Advanced
Early Childhood Education - Basic
Exercise Science/Sports Medicine
Fitness Trainer/Instructor
Gerontology
Graphic Design Technician
Magnetic Resonance
Management
Medical Assistant
Nursing Assistant

2015-16

Programs by Locations

Prescott Valley Campus

Associate of Applied Science

AAS in Paramedicine AAS in Fire Science

Certificates

Fire Science Driver/Operator Fire Science - Basic Firefighter **Emergency Medical Technician** Paramedicine Law Enforcement and Corrections

Verde Valley Campus

Associate of Applied Science

Early Childhood Education

Fire Science*

certification *F2F required for students seeking firefighter

Nursing*

Social and Human Services

Viticulture and Enology

coursework for program completion *Student will participate in face-to-face and online

Certificates

AGEC-A*

AGEC-B*

Canine Care and Handling

Computer Networking Technician

Culinary Arts Fundamentals

Early Childhood Education – Advanced

Early Childhood Education - Basic

Emergency Medical Technician

Fire Science - Basic Firefighter

Hotel and Restaurant Management

Media Production

Media Writing and Producing

Nursing Assistant

Production Horticulture

Therapy and Service Dog team Skills

Viticulture

Welding - Structural

coursework for program completion *Student will participate in face-to-face and online

Online

Degrees

Associate of Arts

Associate of Arts in Elementary Education

Associate of Business

AAS in Accounting

AAS in Administration of Justice

AAS in Emergency Mgmt Applications

AAS in Fire Science

AAS in Health Information Technology

AAS in Management

AAS in Nursing

AAS in Paralegal Studies

AAS in Video Game Development

Certificates

AGEC-A

AGEC-B

Accounting Assistant

Administrative Professional

Advanced Bookkeeping

Bookkeeping

Computer Application Specialist

Creative Writing

Criminal Justice and Security

Culinary Arts Fundamentals

Fire Science Community Risk Manager

Fire Service Officer/Manager

Justice Studies

Hotel and Restaurant Management

Law Enforcement and Corrections

Management

Legal Office Clerk

Medical Records Technician


Paralegal Studies

Post Degree Certificate

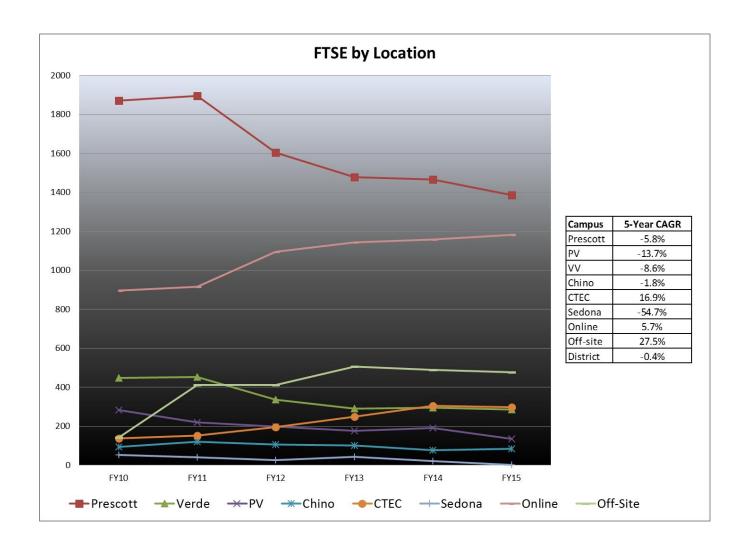
Pharmacy Technician

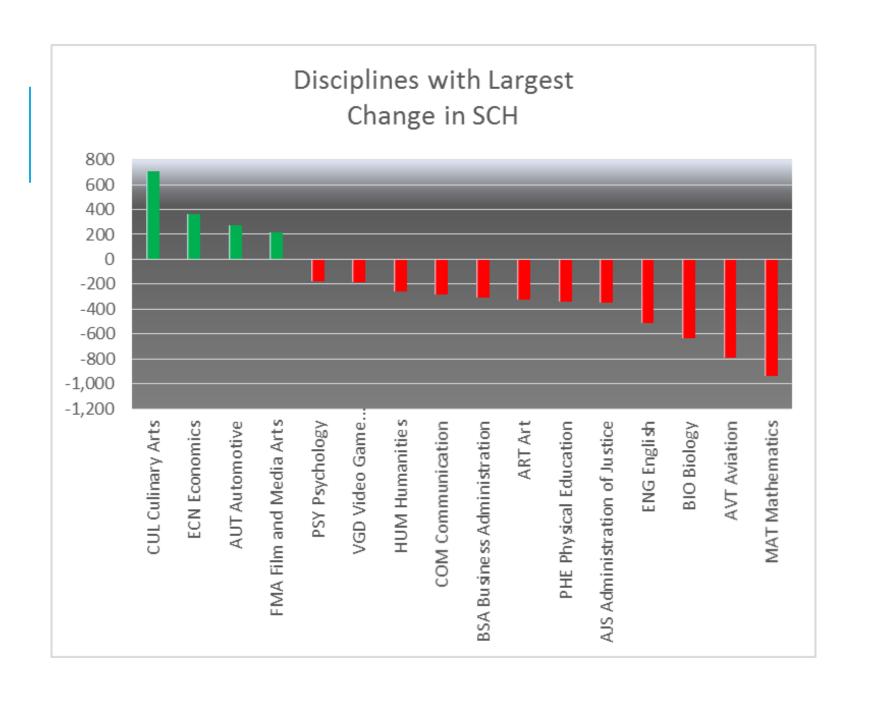
Video Game Developer

TREND CHARTS

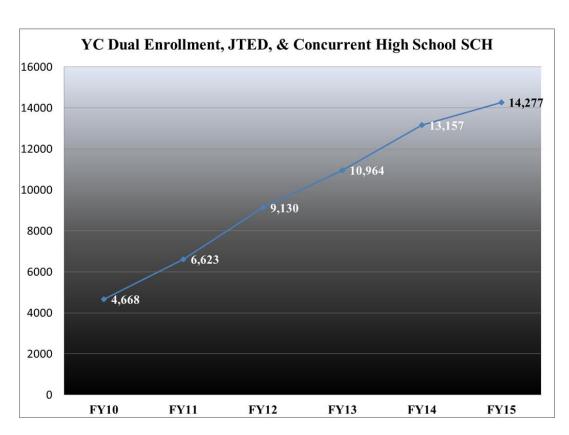


ENROLLMENT TRENDS BY LOCATION





SCHOOL DISTRICT PARTNERSHIPS



► Dual Credit

- Offered primarily at High Schools
- Taught by HS teachers, who get YC stipend to use YC-approved curriculum and enter student data into Banner
- >\$10/ credit is less than average Community College, and less than price of AP test

> JTED

- Offered primarily at YC
- Taught primarily by YC faculty
- >JTED pays list tuition price to access quality faculty and facilities, which individual districts generally cannot afford

ONLINE ENROLLMENTS

- Internet Connectivity
 - Available throughout mostpopulated regions
 - Speeds allow online coursework
 - Public High Schools
 - All can do asynchronous
 - All except Sedona could do synchronous and ITV
 - Libraries
 - All can do asynchronous
 - Roughly ½ could do synchronous

- Online Offerings throughout the Service District -- and beyond
 - Asynchronous, synchronous, ITV
 - 14 Degrees
 - 20 Certificates
 - 4675 Online Sections
 - 77 Classroom/Web (ITV) Sections
- Overall online success rates lag in-class rates

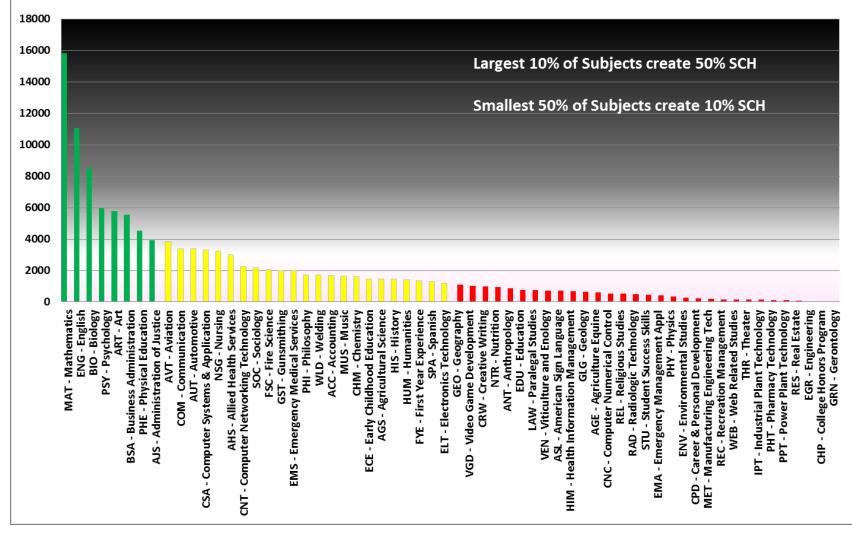
Yavapai High Schools	Internet Speed	Notes
Ash Fork	50Mbps	
Sedona	6Mbps	YC Centurylink fiber install may help
Seligman	150Mbps	
Tri-City Prep	75Mbps	
Camp Verde	100Mbps	
Bagdad	50Mbps	
Mingus	75Mbps	
PACE Prep Academy	30Mbps	Prescott Valley
Humboldt Unified	100Mbps	Will be upgrading to 1 GB next year
Chino Valley	300Mbps	
Mayer	50Mbps	Will be upgrading to 200 Mbps once Centurylink
hadisələrin il də karılı də karılı		upgrades their circuit
Prescott Unified	1Gb	A STATE OF THE STA

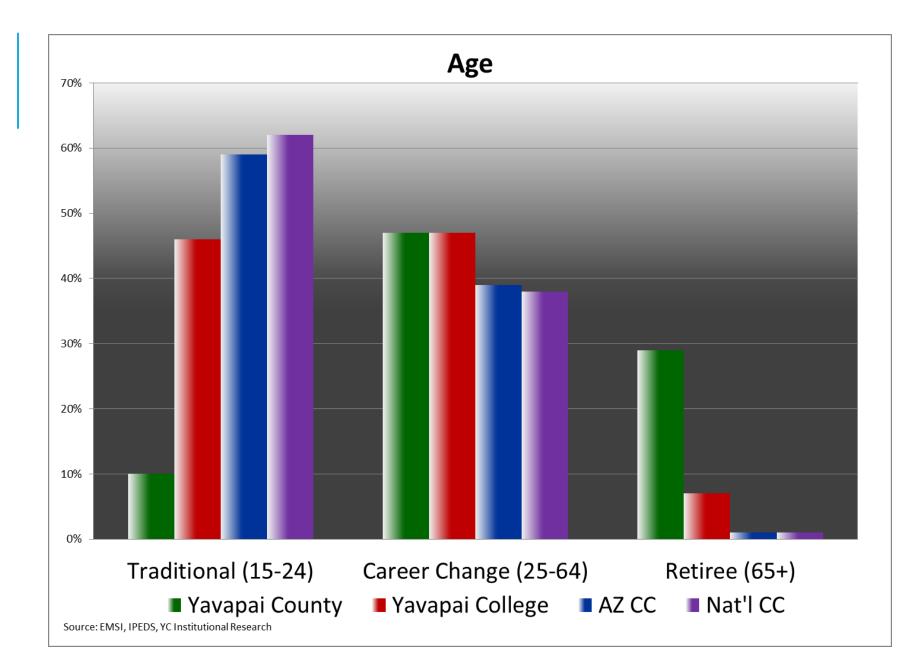
Yavapai Libraries	Public Access Computers	Internet Speed	Time Limit	Hours of Operation
Cottonwood (Vanessa Ward, Director) (928) 634-7559	17	DS3 Enterprise 75 mbps x 5 mps	1 hour, but will extend the time	Mondays – 10 a.m. – 2 p.m. Tuesdays – Fridays – 8:30 a.m. – 6 p.m. Saturdays – 10 a.m. – 2 p.m.
Chino Valley (Scott Bruner, Director) (928) 636-2687	16	70 mbps	1 hour, but will extend the time	Monday – Friday – 9 a.m. – 6 p.m. Saturdays – 10 a.m. – 2 p.m.
Clarkdale (Dawn Norman, Community Service Super.) (928) 639-2480	6 desk tops 4 laptops	50 mbps down 2 mbps up	1 hour, but will extend the time	Monday – Thursday – 8 a.m. – 5:30 p.m. Fridays – 8 a.m. – 12 p.m.
Jerome (Kathleen, Community Librarian)	4	14.73 mbps down 3.56 mbps up	No Time Limit	Mondays & Wednesdays – 10 a.m. – 5 p.m. Tuesdays & Thursdays – 10 a.m. – 7 p.m. Fridays – 10 a.m. – 6 p.m. Sundays – 10 a.m. – 12 p.m.

(928) 639-0574				
Prescott Valley (Stuart Mattson, Director) (928) 759-3040	24	60 mbps down 15 mbps up	1 hour, but will extend the time	Monday – Thursday – 9 a.m. – 8 p.m. Fridays – 9 a.m. – 5 p.m. Saturdays – 9 a.m. – 3 p.m.
Prescott (Roger Saft, Director) (928) 777-1500	30		2 hours a day	Mondays, Fridays, & Saturdays – 9 a.m. – 5 p.m. Tuesdays & Thursdays – 9 a.m. – 9 p.m. Wednesdays – 1 p.m. – 9 p.m. Sundays – 1 p.m. – 5 p.m.
Sedona (Virginia Volkman, Director) (928) 282-7714	28	2-50 mbps (load balanced)	1 hour (will shut off 15 minutes prior to closing)	Mondays, Tuesdays, & Thursdays – 10 a.m. – 6 p.m. Wednesdays – 10 a.m. – 8 p.m. Fridays & Saturdays – 10 a.m. – 5 p.m.
Camp Verde (Kathy Hellman, Director) (928) 554-8380	12	15 mbps not busy 5 mbps busy	1 ½ hours a day, but will extend the time	Mondays, Fridays, & Saturdays – 8 a.m. – 4:30 p.m. Tuesday – Thursday – 8 a.m. – 7 p.m.
Ash Fork Mary Rigby (Community Librarian) (928) 637-2442	9	7 mbps	1 hour, but will extend the time	Monday – Friday – 10 a.m. – 4 p.m.
Yavapai Libraries	Public Access Computers	Internet Speed	Time Limit	Hours of Operation
Bagdad Tracey Loveall (Community Librarian) (928) 633-2325	6	3.1 mbps	4 time out after an hour 2 are for students (any length)	Tuesdays, Wednesdays, & Thursdays – 9 a.m. – 5 p.m.
Beaver Creek Devon Artrip (Community Librarian) (928) 567-4034	6 desktops 1 laptop	1.5 mbps	1 hour, but will extend the time	Tuesdays & Saturdays – 9 a.m. – 1 p.m. Wednesdays & Thursdays – 2 p.m. – 6 p.m.
Black Canyon Melina Reylek (Community Librarian) (623) 374-5866	8	12 mbps	1 hour, but will extend the time	Tuesdays, Wednesdays, & Thursdays – 9 a.m. – 7 p.m. Fridays & Saturdays – 9 a.m. – 5 p.m.

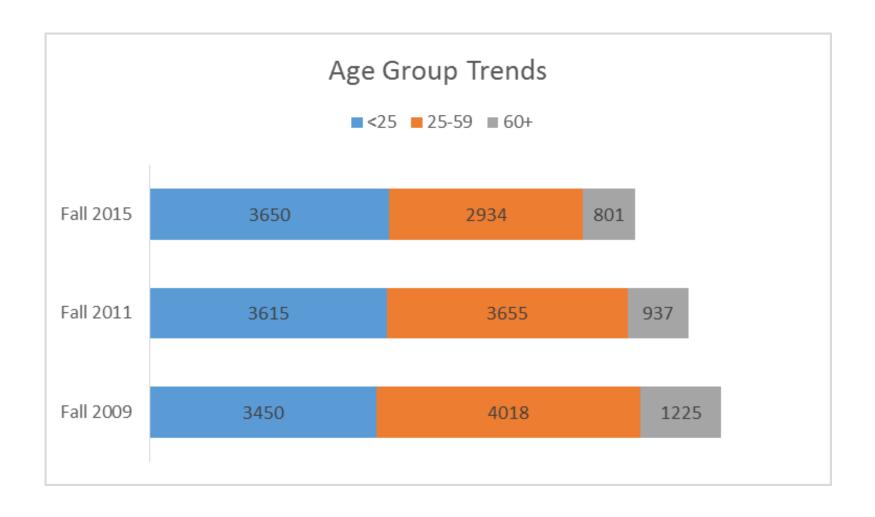
Congress MaryAnn Paulic (Community Librarian) (928) 427-3945	.7	1.5 mbps	1 hour, but will extend the time	Wednesdays, Thursdays, & Fridays – 10 a.m. – 4 p.m. Saturdays – 9 a.m. – 1 p.m.
Cordes Lakes Cindy Simmons (Community Librarian) (928) 632-5492	7 desktops 1 laptop	7 mbps	1 hour, but will extend the time	Tuesday – Friday – 1 p.m. – 6 p.m. Saturdays – 10 a.m. – 2 p.m.
Crown King Sue Hite (928) 632-5986	1	1.5 mbps	1 hour	Tuesdays, Wednesdays, & Thursdays – 10 a.m. – 4 p.m.
Dewey-Humboldt Jeff Franklin (Community Librarian) (928) 632-5049	4 desktops 7 laptops	15 mbps	1 hour, but will extend the time	Tuesdays, Wednesdays, & Fridays – 10 a.m. – 12 p.m. & 12:30 p.m. – 5 p.m. Thursdays – 12:30 p.m. – 7 p.m. Saturdays – 10 a.m. – 2 p.m.
Mayer Shawnie Kennedy (Community Librarian) (928) 632 7370	7 desktops 1 laptop	7 mbps	Unlimited time	Tuesday — Saturday — 9 a.m. — 5 p.m.
Yavapai Libraries	Public Access Computers	Internet Speed	Time Limit	Hours of Operation
Seligman Charlotte Lindemuth (Community Librarian) (928) 422-3633	4 desktops 1 laptop	1.5 mbps	1 hour, but will extend the time	Monday – Friday – 9:30 a.m. – 5 p.m.
Wilhoit Marcia Schmitt (928) 442-3611	4	1.5 mbps	Unlimited time	Tuesday – Saturday – 11 a.m. – 4 p.m.
Yarnell Christina Cooper (Community Librarian) (928) 427-3191	5 desktops 2 laptops	1.5 mbps	Unlimited time for students	Monday – Friday – 9 a.m. – 4 p.m. Saturdays – 9 a.m. – 2 p.m.

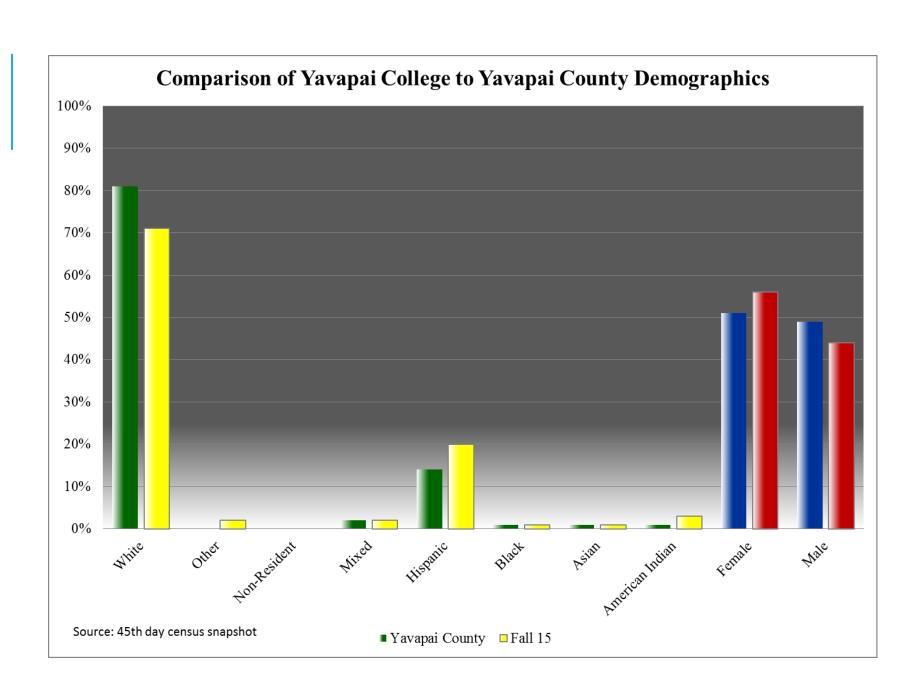


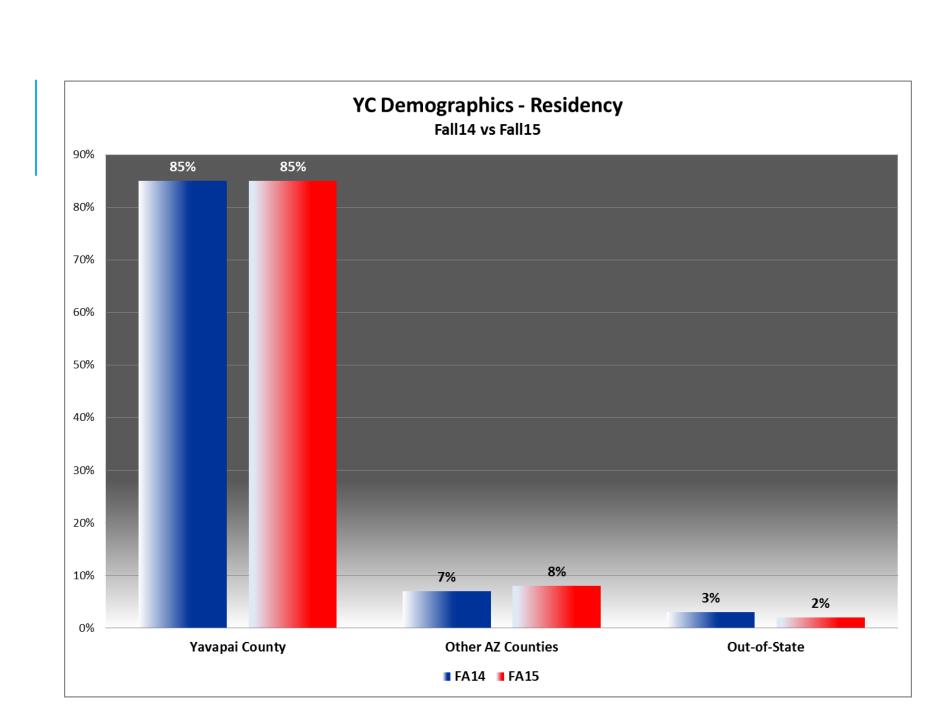


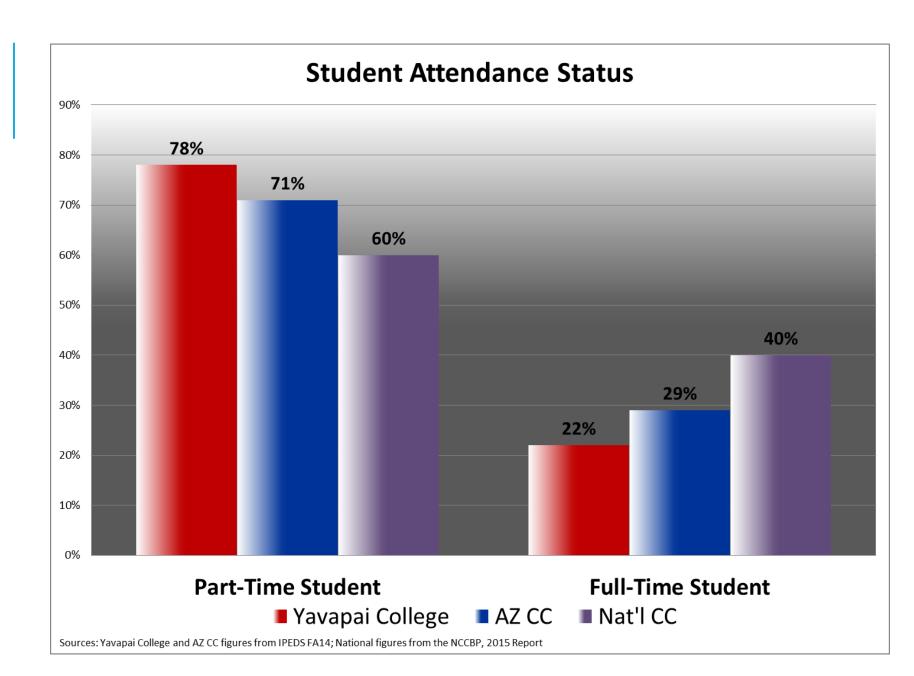


AGE TREND









FINANCIAL AID



COST OF ATTENDANCE

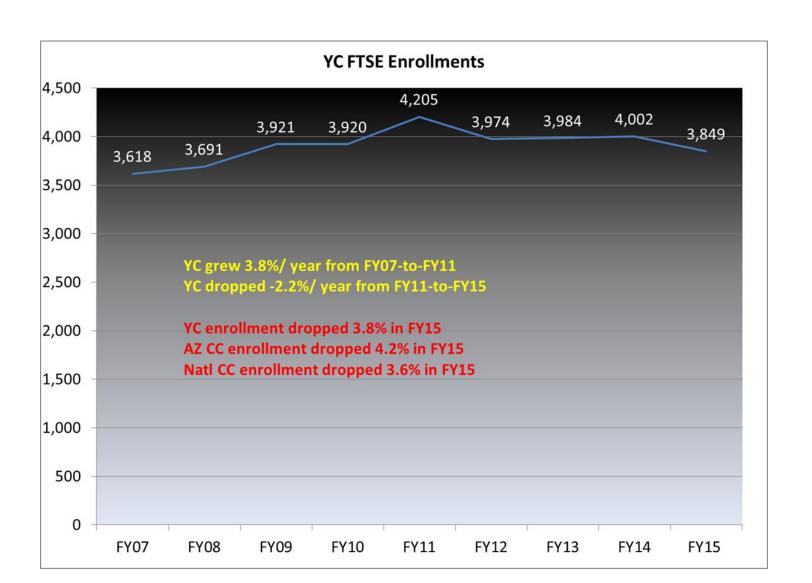
- EXPECTED FAMILY CONTRIBUTION
- = FINANCIAL NEED

FINANCIAL AID

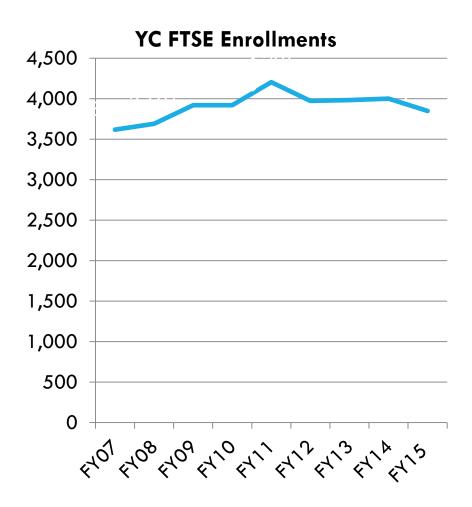
- >33% Credit students receive financial aid
 - >86% Need-based grant (Pell)
 - ≥32% Loan
 - ➤ 15% Merit (YC/ YCF)



CREDIT ENROLLMENTS



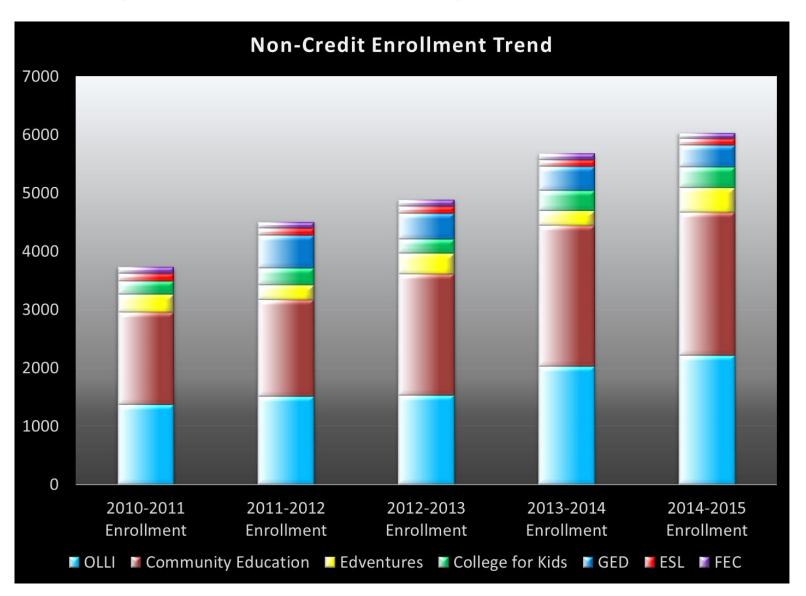
WHY CREDIT ENROLLMENTS CHANGED



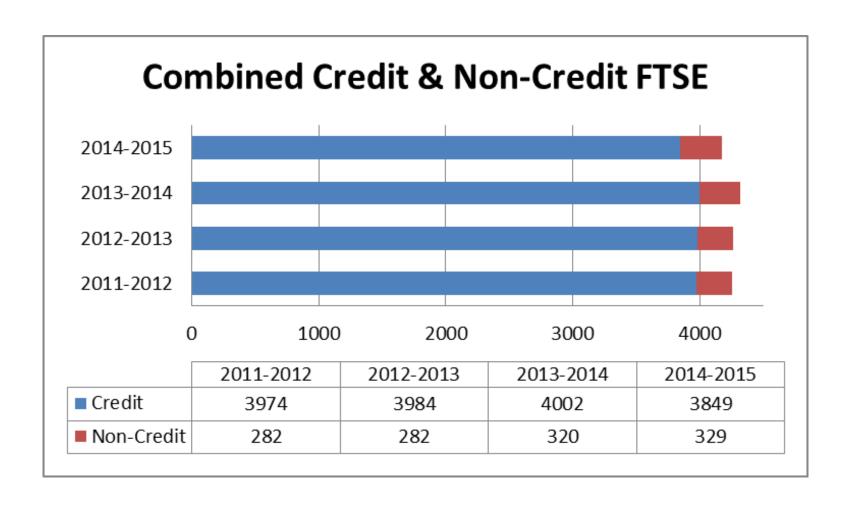
Timeline of Major Events & Decisions


- FY07 Elderhostel removed from for-credit course bank; OLLI Grant 1; unemployment ~4%
- FY08 OLLI Grant 2
- FY09 Wildfire Academy to non-credit Add HIT
- FY10 Banner Start-Up: transition to online registration & reading requirements. Add ELT/IPT
- FY11: Unemployment peaks at 10.7%, Removed Reading requirements. HLC approval for expanded online programs. Add AVT/RAD
- FY12: State budget cuts lead to reduction in Scholarships, elimination of Basketball program as well as WUE subsidies for expensive programs (eg NUR/BIO drops 10%). Major renovations at VVC moves students to other sites/ modes. ABE to noncredit. No full refund if dropped after first day. No late web registration after first day. Add CNC
- FY13 Add VIT, Add Power Plant Tech Program.
 Change to differential tuition model. Fire Science program moves online. Add VGD
- FY14 Add Enology Program. PHE (weight room) removed from credit offerings – moved to club membership model
- FY15 Unemployment returns below 6%,. NARTA program credits reduced 1/3 (from 36 to 24). Add HOS/CUL/THE

NON-CREDIT ENROLLMENTS



ESTIMATED COMBINED ENROLLMENTS





YAVAPAI COLLEGE

Plans, Activities & Results

STRATEGIC PLAN 2015-2020

- 1. Student Success
- 2. Economic Responsiveness
- 3. Engaged Community
- 4. Organizational Development
- 5. Fiscal Stewardship

02015-16 Activities

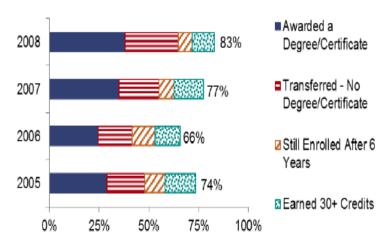
- 1. Student Success
 - a) Day of Conversation
 - b) Garner Support for Pathways
 - c) Student Mentoring
 - d) Scheduling Improvement
 - e) Dual enrollment accreditation
 - f) New Student Orientation
 - g) First-Year Experience
- Economic: Moved Job Coaches to REDC and created employment services website
- 3. Engaged Community
 - Worked with Sedona Lodging Council to offer live program at Sedona PAC
 - b) Continued offering movies and began offering Satellite events at VVC
 - Media Preference Survey
- Org Dev: ELI
- 5. Fiscal: Made several changes to CIP including the purchase of land around the Sedona Center and the deferment of centralized Allied Health into Phase 3

EDUCATION RESULTS: SUCCESSFUL OUTCOME

83% OF LEARNERS IN YC'S 2008 CREDENTIAL-SEEKING COHORT ACHIEVED A SUCCESSFUL OUTCOME WITHIN 6 YEARS.

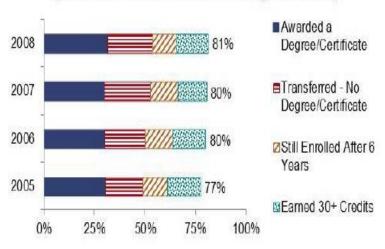
Yavapai College

Percent of Learners Achieving a Successful Outcome (2005-08 Credential-Seeking Cohorts)



Arizona Community Colleges

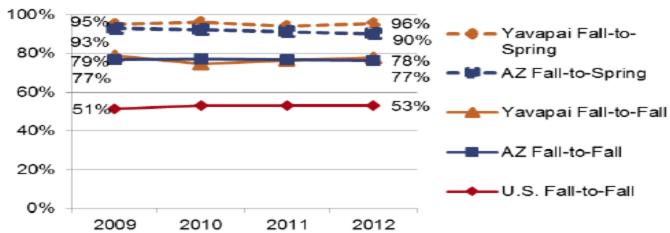
Percent of Learners Achieving a Successful Outcome (2005-08 Credential-Seeking Cohorts)



EDUCATION RESULTS: RETENTION

- >96% Fall-to-Spring Retention (2012 credential-seeking cohort)
- >78% Fall-to-Fall Retention (2012 credential-seeking cohort)

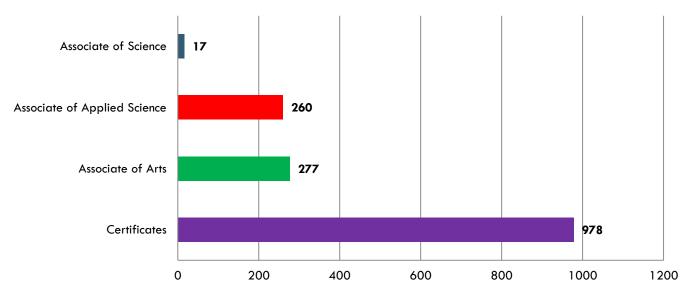
Retention Rates (2009-12 Credential-Seeking Cohorts)



EDUCATION RESULTS: 2015 COMPLETIONS

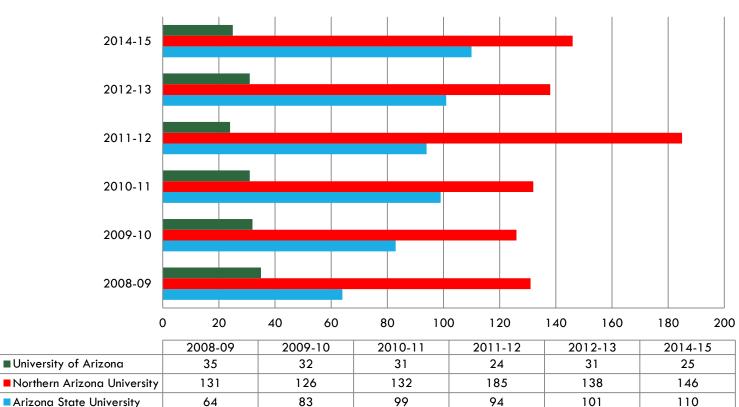
> 1,159 graduates earned 1,532 degrees & certificates





EDUCATION RESULTS: TRANSFER

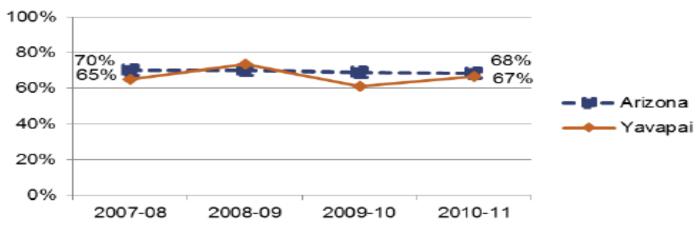
New Transfers from Yavapai College



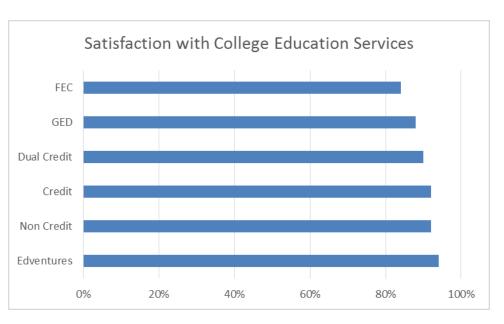
EDUCATION RESULTS: TRANSFER OUTCOMES

- First-Year GPA of 3.29 for YC transfer students
- Almost 7 in 10 full-time transfers earn a bachelor's within 4 years

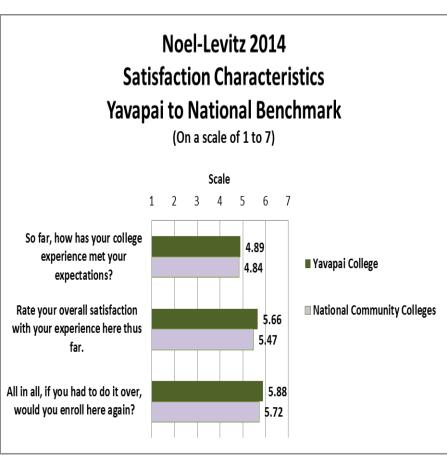
Percent of Full-Time Transfers to Arizona Universities Earning a Bachelor's Degree within Four Years



EDUCATION RESULTS: SATISFACTION



Source: DGB Community Survey, 2014



Source: NL Student Survey

ECONOMIC RESULTS (1.2)

- Support Economic Development
 - ❖Credit- >45,000 CTE sch
 - ❖Non-credit Training- 464 people
 - Custom Reports- 15
 - Committees- 16







YAVAPAI COLLEGE

REGIONAL ECONOMIC












COMMUNITY RESULTS (1.3)

- Personal Enrichment Classes
 - Credit: Art/ Music/ PE 8932 hc
 - Non-Credit 13,393
 - ❖College for Kids, Edventures
 - **♦**OLLI
 - Community Ed
- ❖Cultural Events 288,447 hc
 - Art Galleries
 - Athletics
 - Community Events
 - Computer Labs
 - Libraries
 - Etc.

















BREAK

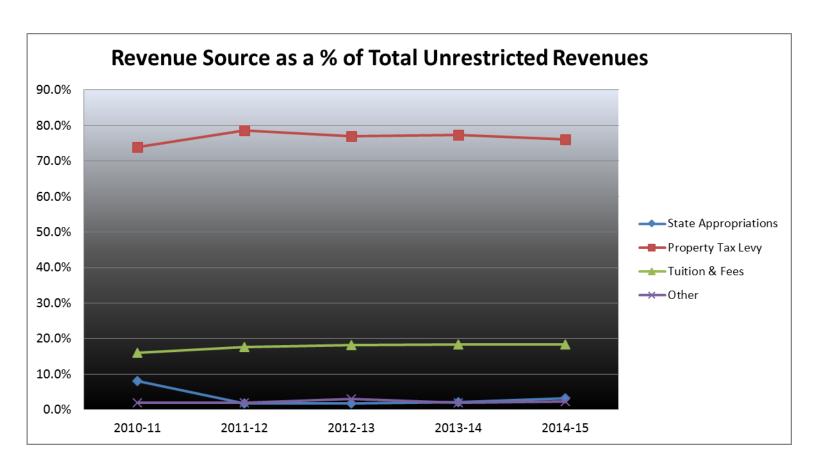


FINANCIALS

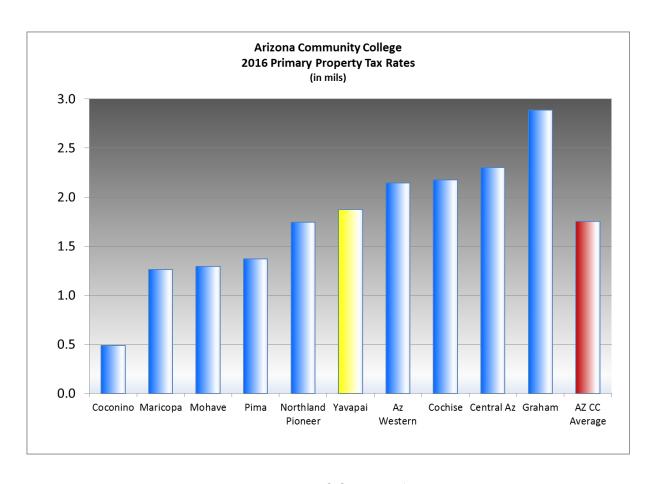
Revenues

TYPES OF REVENUE

- Property Tax
- Tuition & Fees
- State Appropriation

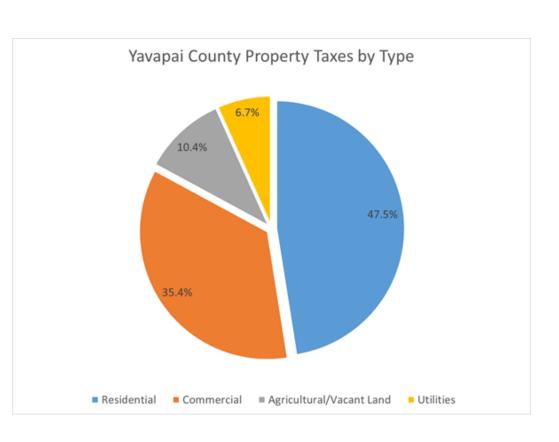


Source: YC CAFR



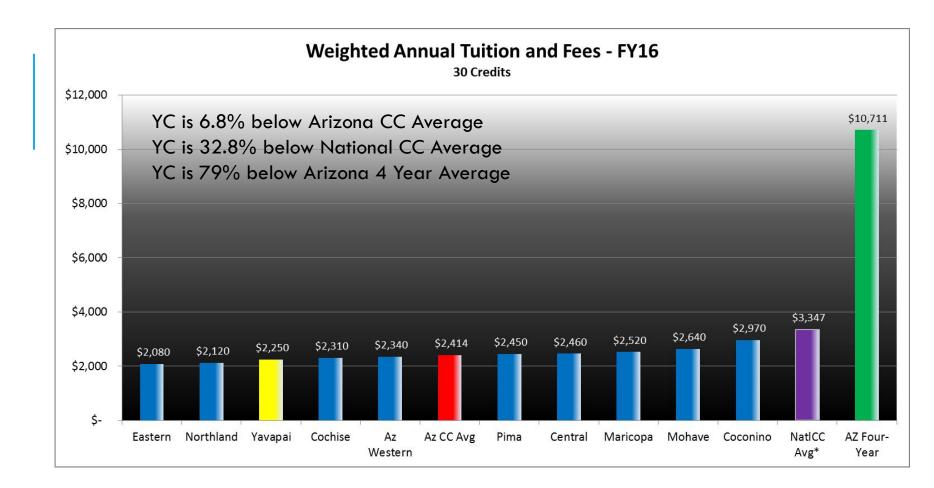
Source: Consolidated 2015-16 AZ Community College State Aid Request

YAVAPAI COUNTY MAJOR TAXPAYERS



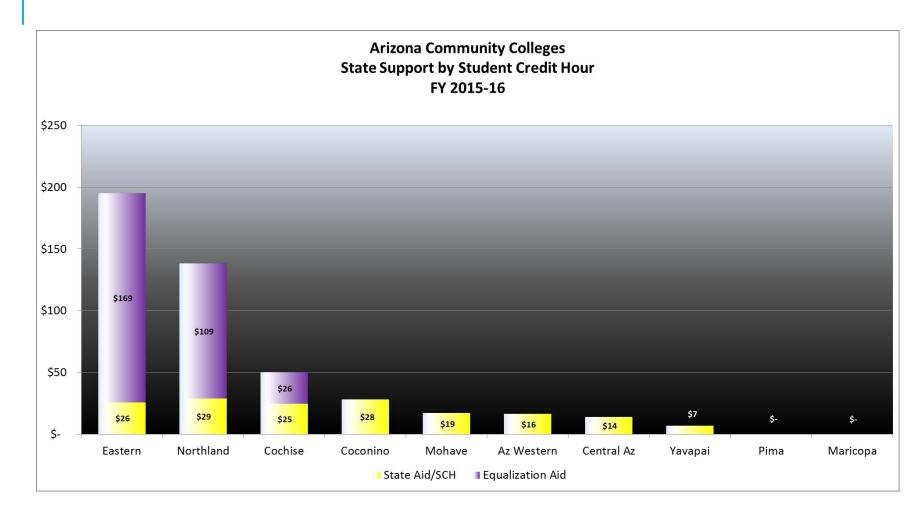
Top 50 Taxpayers provide 18% of total Property Tax Revenue

Rank	Taxpayer Name
1	ARIZONA PUBLIC SERVICE COMPANY
2	PHELPS DODGE BAGDAD INC/BAGDAD MINE
3	PHOENIX CEMENT CO / SALT RIVER MATERIALS
4	DRAKE CEMENT LLC
5	TRANSWESTERN PIPELINE COMPANY LLC
6	UNISOURCE ENERGY CORPORATION
7	BNSF RAILWAY COMPANY
8	QWEST CORPORATION
9	STURM RUGER & CO INC
10	KINDER MORGAN



Source: JLBC FY2015 Baseline Report

Source: ABOR Tuition history & ABOR Annual Report



Source: Consolidated 2015-16 AZ Community College State Aid Request

REVENUE RISKS

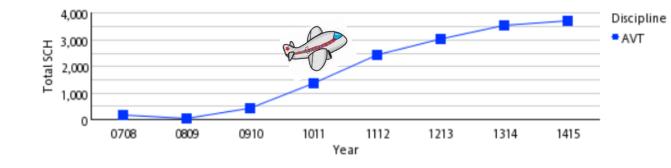
>\$3M Revenue


Risks:

- Aviation (\$400k)
- State M&O (\$890k)
- Enrollments
- SB1476 (\$1M?)
- K-12 Funding



Prop 301 (\$650k)

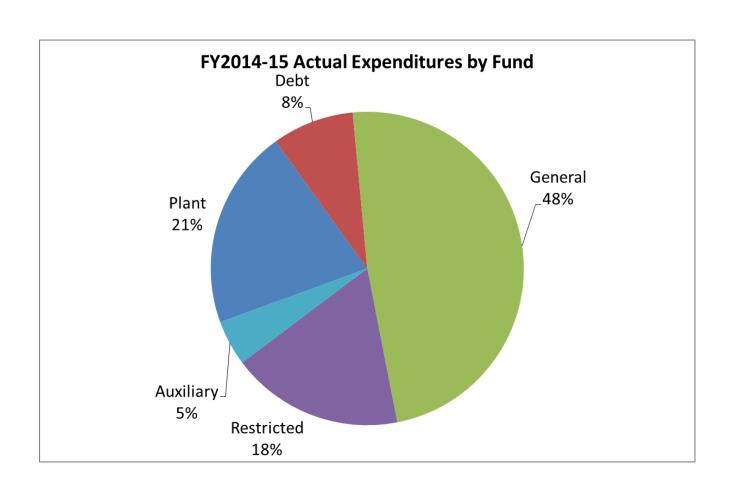




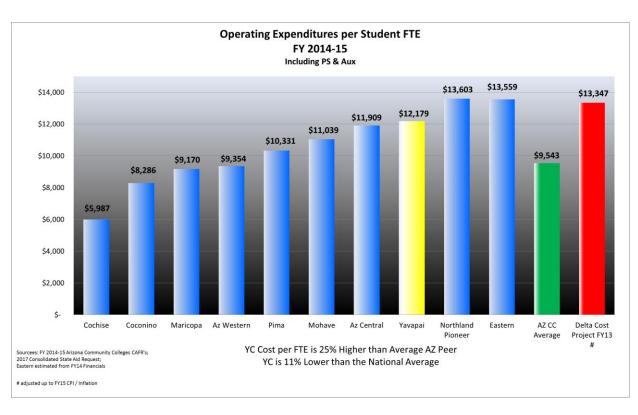
FINANCIALS

Expenses

EXPENSES BY FUND



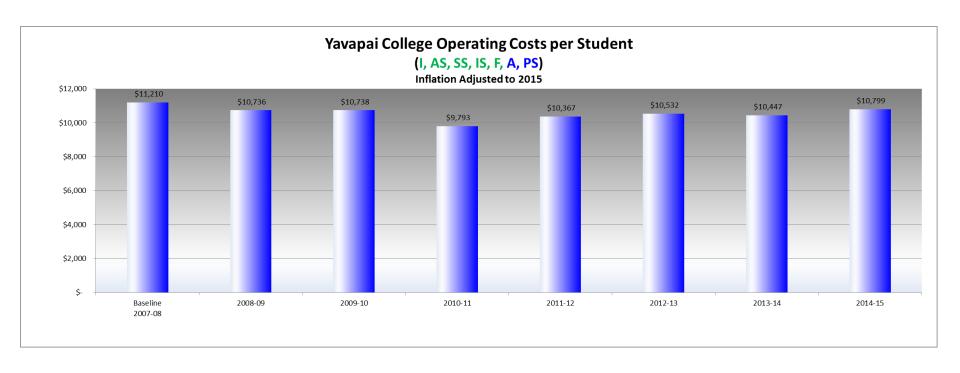
OPERATING COSTS BENCHMARKS



Why more \$ than average AZ CC?

- AZ Very Efficient State
- Unique Services
 - Athletics
 - Community Events
 - FEC
 - Res Halls
 - Scholarships
- Operations
 - Well maintained facilities
 - Product Mix (CT & AH; Community Ed)
 - Geography

UNRESTRICTED OPERATING COSTS PER FTE TREND



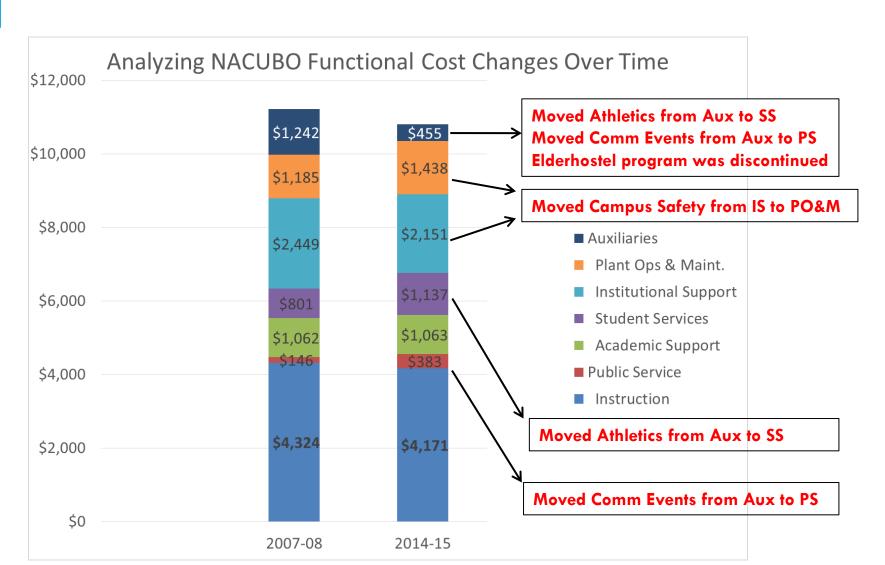
Inflation-adjusted costs have decreased 3.6% over past 7 years

NACUBO FUNCTIONAL OPERATING COSTS

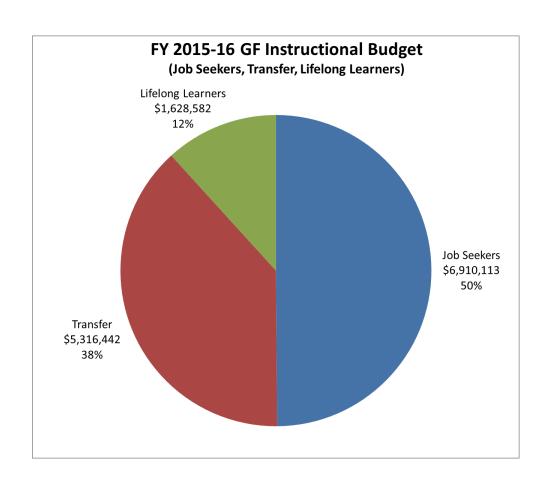
- Instruction
- Student Services (Advising, Registrar, Fin Aid)
- Academic Support (Deans, Library, ISE)
- Institutional Support (Admin.)
- Facilities (Grounds, Maint. Grounds)
- Auxiliaries (Bookstore, Food, Res. Halls, FEC, Tasting Room)
- Public Service (Community Events, REDC)
- Financial Aid & Depreciation

(E&G)

COST EFFICIENCY



INSTRUCTION FUNCTION BY DGB PRIORITY

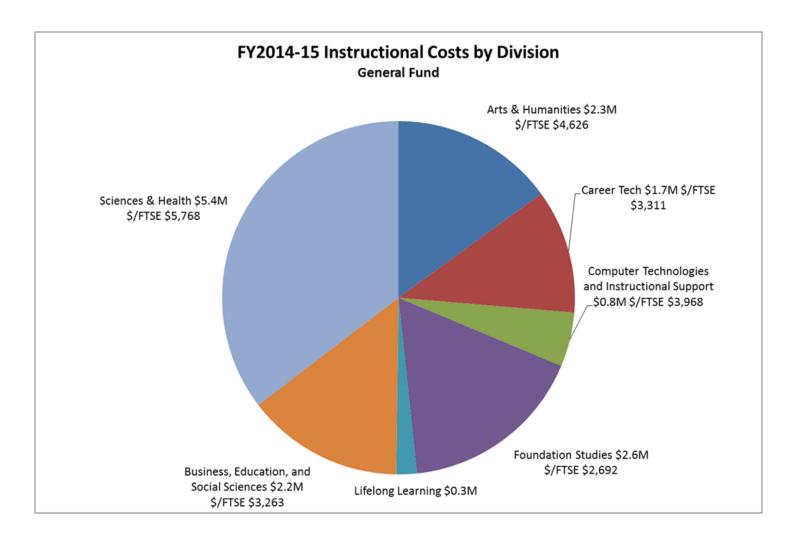


1.1.1 Jobs: Allied Health,
Business, CTE,
Education

1.1.2 Transfer: Balance

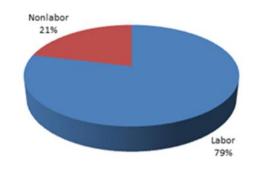
1.2.3 LL: Art, Music, PE, Community Ed

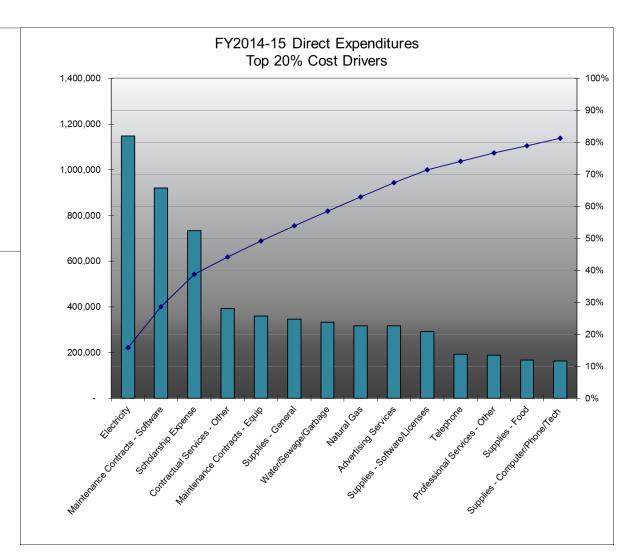
INSTRUCTION FUNCTION BY DIVISION



BY ACCOUNT







BENEFITS

Yavapai College **History of Insurance Benefits Expenditures General Fund**

FY 2010-11 Inrough 2014-15										
		2010-11	2011-12	2012-13	2013-14	2014-15	5 year Change			
Health Insurances	%	\$ 2,415,260	\$ 2,426,667	\$ 2,246,137	\$ 2,399,253	\$ 2,657,325	10%			
Dental		200,457	162,654	158,149	164,134	201,722	1%			
Retirement		1,713,097	2,101,562	2,128,217	2,268,621	2,160,574	26%			
Other Insurances	*	157,398	252,693	195,411	155,878	137,718	-13%			
Total for Year		\$ 4,486,212	\$ 4,943,576	\$ 4,727,913	\$ 4,987,886	\$ 5,157,340	15%			

COMPENSATION PHILOSOPHY

Compensation Policy 2.17:

Yavapai College is committed to providing total compensation, including salary and benefits, that enable the College to attract, retain, and motivate skilled, talented, and diverse employees.

Compensation Goal:

YC salary range midpoints are $\pm -5\%$ of <u>relevant</u> labor market medians, after being adjusted for Yavapai County Cost of Living



SALARIES

- Market Benchmarks
 - Faculty, Administrators: CUPA National Community Colleges
 - Exempt Staff
 - Higher-ed specific CUPA National CC
 - ❖General- CUPA National CC and regional private sector
 - Non-Exempt Staff- CUPA National CC and local private sector
 - ❖ Technical CUPA National CC and regional private sector

- Process
 - ❖Internally Review 1/3 of jobs each year
 - Periodic 3rd party evaluation: Sibson Study in 2014

SALARIES

- Sibson Study 2014
 - Used slightly different benchmark datasets
 - Did not adjust for Cost of Living (5% higher than national average per Sperling's)
 - Results:
 - Staff: Average salary range midpoint 101% of Market (96%, COLA)
 - *Faculty: Average salary range midpoint 106% of Market (101%, COLA)

UTILITIES

Yavapai College

Actual Utility Expenses

FY2010-11 Through FY2014-15

						5 Year	5 Year
	2010-11	2011-12	2012-13	2013-14	2014-15	Change	CPI
Telephone/Data	\$ 480,554	\$ 354,540	\$ 374,544	\$ 324,708	\$ 336,605	-30.0%	8.5%
Heat/Gas	384,789	318,527	320,220	321,997	333,136	-13.4%	
Electric	1,057,140	1,069,366	1,183,763	1,104,910	1,111,500	5.1%	
Water	197,364	232,898	303,093	310,923	326,024	65.2%	
Total for Year	\$ 2,119,847	\$ 1,975,331	\$ 2,181,620	\$ 2,062,538	\$ 2,107,264	-0.6%	

THANK YOU

